Fund Objective

The Fund seeks to invest in Sharia-compliant money market instruments and maximize short-term capital growth while preserving the invested capital. The Fund also aims to achieve returns that exceed that of its benchmark.

Fund Facts

| Fund start date | 1-Jun-2016 | | | | | |
|---|---|--|--|--|--|--|
| Unit price upon offering | SAR 10.00 | | | | | |
| Fund size | SAR 60,808,965.63 | | | | | |
| Fund type | Open Ended Shariah Compliant Money Market | | | | | |
| Currency | Saudi Riyal | | | | | |
| Risk level | Low Risk | | | | | |
| Benchmark | 1M SAIBOR | | | | | |
| Number of distributions | N/A | | | | | |
| Percentage of fees for the management of the invested funds - Riyad SAR Trade Fund - Alistithmar Capital SAR Murabaha Fund | 0.5% per annum of Net Assets | | | | | |
| Investment advisor and fund sub-manager | N/A | | | | | |
| Weighted Average Maturity | 143.97 | | | | | |
| | | | | | | |

Price Information

| Unit Price (SAR) | 12.8277 |
|--|-------------------|
| Change in unit price (compared to previous quarter) | 1.40% |
| Dual unit price for money market funds, and debt instruments funds with fixed income | N/A |
| Total units of the Fund | 4,740,434 |
| Total net assets | SAR 60,808,965.63 |
| P/E ratio | N/A |

Fund Information

| Total expense ratio to net average assets (%) | 0.10% |
|---|---------------|
| Borrowing percentage to net assets value (%) | N/A |
| Dealing expenses | N/A |
| Percentage of dealing expenses to net average assets (%) | N/A |
| Amount of fund manager's investments in the Fund to net asset value | SAR 3,742,322 |
| Percentage of fund manager's investments in the Fund to net asset value (%) | 6.12% |
| Distributed profits | N/A |
| Percentage of Distributed profits | N/A |
| | |

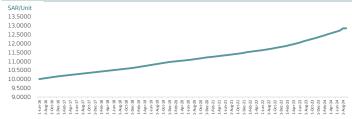
Details of the Fund's Ownership Investments

| Usufruct right | N/A |
|----------------|-----|

Contact Information

| Phone Number | 8001010008 (inside KSA) +966 11 521 3835 (Outside KSA) |
|--------------|---|
| Website | www.sicocapital.com |
| Email | info@sicocapital.com |

Unit Price Performance



Fund and Benchmark Returns

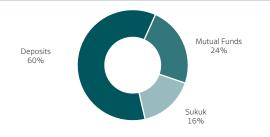
| Cumulative | 3 Months | YTD | 1 Year | 3 Years | 5 Years |
|------------------------|----------|--------|--------|---------|---------|
| Fund Performance | 1.40% | 4.01% | 5.28% | 12.61% | 18.08% |
| Benchmark Performance | 1.46% | 4.47% | 6.02% | 13.40% | 15.73% |
| Performance Difference | -0.07% | -0.47% | -0.75% | -0.79% | 2.35% |

| Performance and Risks | | | | | |
|-----------------------|----------|--------|--------|---------|---------|
| | 3 Months | YTD | 1 Year | 3 Years | 5 Years |
| Standard Deviation | 0.14% | 0.29% | 0.31% | 0.46% | 0.71% |
| Sharpe Ratio | -0.48 | -1.64 | -2.42 | -1.72 | 3.31 |
| Tracking Error | 0.04% | 0.18% | 0.21% | 0.25% | 0.43% |
| Beta | 0.78 | 0.78 | 0.78 | 0.56 | 0.54 |
| Alpha | -0.07% | -0.47% | -0.75% | -0.79% | 2.35% |
| Information Index | -1.83 | -2.54 | -3.61 | -3.18 | 5.48 |

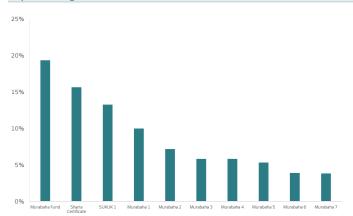
Geographical Allocation



Sector Allocation



Top 10 Holdings



SICO Capital does not guarantee the performance of any investment. The Past performance is not necessarily a guide to future performance. The price & value of or income from your investment is variable and may increase or decrease and the investor may get back less than invested. The fund invests in securities as per the Terms & Conditions of the Fund and therefore is exposed to various types of risk which the investor should read and be aware of. The fund manager has no obligation to redeem units at the offer value; and that the value of or income from your investment as no obligation to redeem units at the offer value; and that the value of units and the income from them can go down as well as up. The investment may not be suitable for all types of insk which the investors. SICO Capital recommends to all investors that they should seek advice from their investment adviser. Patricipating in an investment as an obligation to investment adviser. Patricipating in an investment adviser, patricipating in an investment adviser. SICO Capital ecommends to all investors is not explored on other related risks. To obtain a copy of the fund Terms and Conditions and financial statements, please visit our website on www.sicocapital corn or call 800100008 or visit our offices as per the address below. SICO Capital on its affiliates may invest into the fund on its related securities. SICO Capital also carries an on ther independent securities business such as Investment Banking, Custody & Brokerage and that it or its affiliates may be providing or may have provided in the past 12 months, other securities business services to the issuers of securities, in which the Fund may invest in from time to time.