SICO Capital GCC Dividend Growth Fund Quarter Statement June 2022

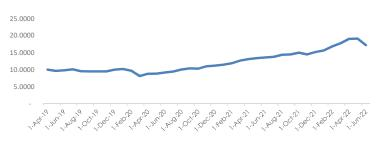
Fund Objective

The Fund aims to provide dividends and long-term capital appreciation by investing in a portfolio comprising of Shariah-compliant dividend growth stocks, whose dividends have grown over the last two years as a minimum and are listed in the GCC region.

|--|

Fullu Facis				
Fund start date	21-Apr-2019			
Unit price upon offering	SAR 10.00			
Fund size	24,139,785.56			
Fund type	Open Ended Shariah Compliant Equity			
Currency	Saudi Riyal			
Risk Level	High Risk			
Benchmark	S&P GCC Shariah Composite Index			
Number of distributions	Twice a year			
Percentage of fees for the management of the invested funds	1.50% per annum of Net Assets			
Investment advisor and fund sub- manage	N/A			
Number of days of the weighted average	N/A			
Price information				
Unit Price (SAR)	17.177			
Change in unit price (compared to previous quarter)	-3.31%			
Dual unit price for money market funds, and debt instruments funds with fixed income	N/A			
Total units of the fund	1,405,354.74			
Total net assets	24,139,785.56			
P/E ratio	N/A			
Fund information				
Total expense ratio to net average assets (%	0.86%			
Borrowing percentage to net assets value (%	6) N/A			
Dealing expenses	48,462.86			
Percentage of dealing expenses to net aver assets (%)	age 0.20%			
Amount of fund manager's investments to ne value	N/A			
Percentage of fund manager's investments t asset value (%)	N/A			
Distributed profits	N/A			
Percentage of Distributed profits	N/A			
Details of the fund's ownership inve				
Full ownership	100%			
Usufruct right	N/A			
Contact Information				
Phone Number	8001180180			
Website	www.sicocapital.com			
Email	amd@sicocapital.com			

Unit Price Performance



	29	/ د		Eat 1995	
3 Months	YTD	1 Year	3 Years	5 Years	
-3.31%	18.00%	30.31%	73.85%	N/A	

-1.92%

19.92%

3.79%

26.52%

32.31%

41.53%

N/A

N/A

Performance and Risks

Benchmark Performance

Performance Difference

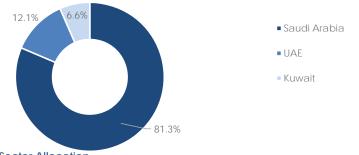
Revenue

Performance and Risks Standards	3 Months	YTD	1 Year	3 Years	5 Years
Standard Deviation	13.85%	15.28%	17.30%	35.38%	N/A
Sharp Ratio	-0.26	1.10	1.70	1.97	N/A
Tracking Error	4.29%	4.03%	3.43%	-0.35%	N/A
Beta	0.91	0.93	0.93	0.86	N/A
Alpha	12.16%	19.92%	26.52%	41.53%	N/A
Information Index	2.83	4.94	7.73	-119.67	N/A

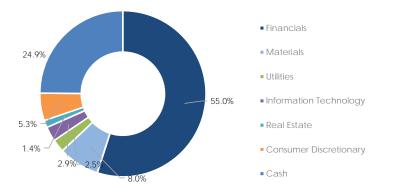
-15.50%

12.19%

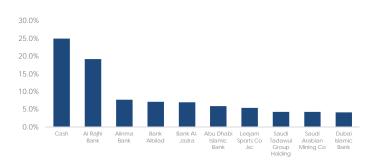
Geographical Allocation



Sector Allocation



Top 10 Holdings



SICO Capital does not guarantee the performance of any investment. The Past performance is not necessarily a guide to future performance. The price & value of or income from your investment is variable and may increase or decrease and the investor may get back less than invested. The fund invests in securities as per the Terms & Conditions of the Fund and therefore is exposed to various types of risk which the investor should read and be aware of. The fund manager has no obligation to redeem units at the offer value; and that the value of units and the income from them can go down as well as up. The investment may not be suitable for all types of investors. SICO Capital recommends to all investors that they should seek advice from their investment adviser. Participating in an investment carries an inherent risk of loss. Investments are subject to investment risks; please refer to the terms and conditions for more details about the related risk. To obtain a copy of the fund Terms and Conditions and financial statements, please visit our website on www.sicocapital.com or call 011 279 9832 or visit our offices as per the address below. SICO Capital or its affiliates may invest into the fund or its related securities. SICO Capital also carries on other independent securities business such as Corporate Finance,